INSTALLATION GUIDE FOR SAX8305MBK

SAFETY INFORMATION

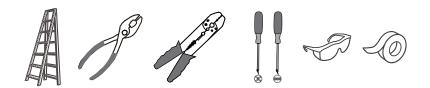
Please read and understand this entire manual before attempting to assemble, install or operate the product.

WARNING RISK OF ELECTRIC SHOCK - Before beginning installation, turn off electricity at the circuit breaker box or the main fuse box.

CAUTION

- For your safety, read instructions completely before beginning installation. If in doubt about electrical installation, consult a licensed electrician.

TOOLS REQUIRED

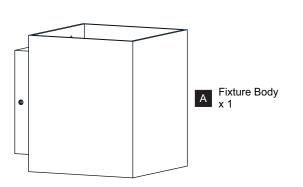


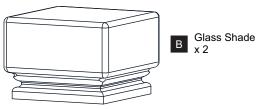
CARE AND MAINTENANCE

Wipe clean using soft, dry cloth or static duster. Always avoid using harsh chemicals and abrasives to clean fixture as they may damage • the finish.

If you need further assistance call Quoizel Customer Care at 1-800-645-3184 (9:00am - 5:00pm EST), or visit us on-line at www.quoizel.com.

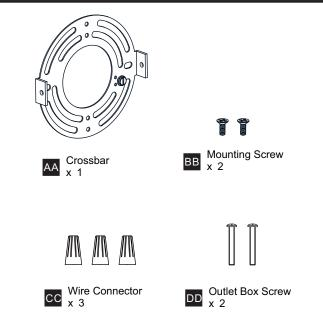
PACKAGE CONTENTS





Addition Lock Screw x 4

MOUNTING HARDWARE

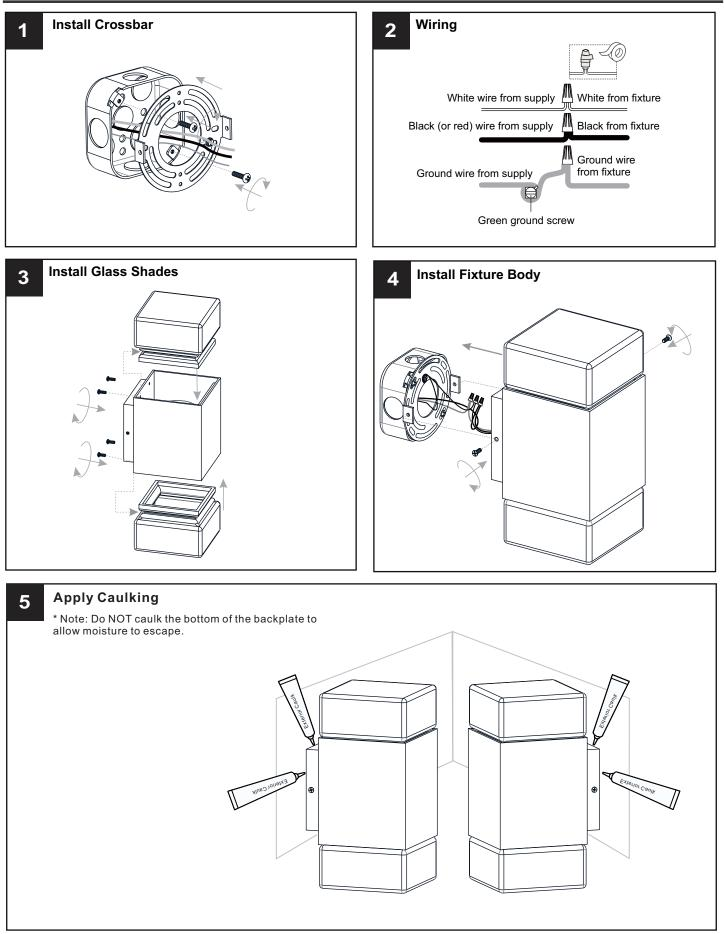


Released Date: 2024-08-19

| Ratings | Model No. | Wattage |
|---------|------------|---------|
| Ū | SAX8305MBK | 16W |
| | • | |

120Vac, 60Hz

INSTALLATION



Your installation is now complete! Restore electricity and save this sheet for future reference.